
# Colyton Caterpillars Newsletter October 2020



#### Welcome back after the Half Term!


This Half Term we will be looking at literature and having lots of experiences to widen our cultural capital.


www.colytoncaterpillars.co.uk






#### **Stories to share at home:**







## Why learning language is important for young children!?

"The limits of my language mean the limits of my mind" - Luduig Wittgenstein.

#### Language -

- Behaviour
- Literacy
- Friends
- Thinking
- Learning

#### **Listening and Attention**

Helped by adults supporting childrento focus attention.

#### **Understanding**

Supported by adults who provide links to words.

#### Speaking

Supported by adults who help children develop language



#### **Dates for your Diary**

Monday 2<sup>nd</sup> November First Day of Term

Wednesday 4<sup>th</sup> November- Star Gazing evening, with hot chocolate @ Caterpillars-6.30pm

-----

#### Story of the week

Please check our window display for our story of the week.

There will be key words surrounding the story. This will also be shared on our Facebook page for you to learn and discuss with your children at home.

-----

#### **Useful Numbers**

Colyton Primary School01297 552231
Seaton Primary School0129720922
Uplyme Primary School01297442210
Kilmington Primary School0129732762
Shute Primary School- 0129733348
Charmouth Primary School01297560591

#### **Additional Dates**

Wednesday 2<sup>nd</sup> December-Come meet Father Christmas and Watch the light turn on

-----

Saturday 5th December @ 2pm Caterpillar Christmas
Play. Please drop children off at 2pm in Costumes ready for them to perform. After finished please pick up
2.30pm. Due to COVID 19 we have a professional
Photographer filming it and you will be able to purchase the link so then you can watch it at home with family. More details to follow. Any money raised will be going to Southampton Neo-natal Unit.

-----

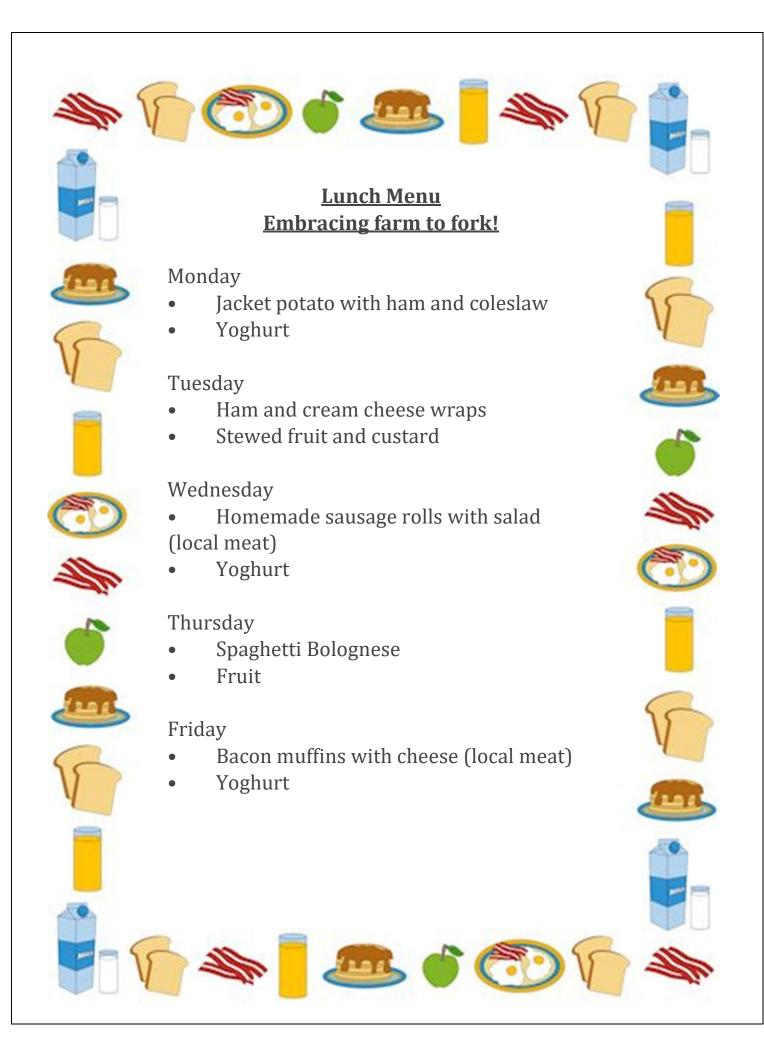
Monday 14<sup>th</sup> December-Christmas Dinner, £2 each (Monday Children Only)

-----

Thursday 17<sup>th</sup> December-Christmas Party- All Welcome- 10.30am till 12pm (See party food list on Facebook)

-----

Friday 18th- Santa Hat sports day- With Mark @ 9am



## Try out this delicious rocket biscuit recipe!

#### You will need;

Makes: 30 large biscuits or 60 small

500g plain flour 250g butter or margarine 140g icing sugar 2 teaspoons vanilla extract 1 tablespoon milk

#### Method

Preheat the oven to 160 C / Gas 2 1/2.

- Place the flour, butter, and sugar in a bowl. Rub together with your fingers (or put into a food processes or until fine breadcrumbs.
- Add the vanilla extract and a little milk until the mixture sticks together.
- Combine to form a dough. You can put it in the fridge for a while, but I normally use it straight away.
- Place on a floured surface and roll out to about 5mm thick (1/4 inch). Cut out your shapes and place on a baking tray with some baking parchment or non-stick cooking sheets.
- Bake in the preheated oven for about 12 to 15 minutes. Place on a wire rack to cool and harden.

Serving suggestion-

Decorate with icing and sprinkles.



### Sensory activities for under 2's





# Come and Meet Father Christmas

And his Elves Wednesday 2nd December

At Colyton Caterpillars - Coly Road - Colyton .

Between 3.45 - 5.15 pm (Please email to book a slot - colytoncaterpillars@btconnect.com) Booking starts from October 1st

Includes Christmas Cookie, gift & a surprise!!! £2.50 per child

\*\*\*\*

### Create low cost healthy lunches without the waste!

There are lots of lunches and snacks readily available from the supermarkets, but they often create a lot of rubbish. With a little bit of forward planning you can save money, eat healthily and make less rubbish ...



- Pack your lunch in a reusable wrapper or container. There are lots of options to choose from, including retro or funky modern lunchboxes to a new trend in beeswax food wrappers.
- Use a reusable drinks bottle or flask rather than disposable bottles, pouches or cartons.



- Avoid disposable items such as plastic forks, spoons and paper napkins. Try packing a spork!
- Many favourite foods can be bought in bulk saving you money and reducing packaging. Try buying your favourite foods, such as yogurt, raisins, biscuits and crisps, in larger quantities and placing the amount you need in a smaller reusable container.
- Eat more fruit. It's healthier and a lot of fruits have their own natural wrappers which can be composted. Remember to buy them loose at the supermarket to avoid extra packaging
- Need Inspiration? Turn over for ideas for healthy packed lunches...
- © Remember to keep foods that need to be refrigerated cold using a reusable, insulated lunch box/bag or including a reusable ice pack in your lunch.

#### For more ideas visit the following websites ...

- www.pinterest.co.uk/recycledevon/waste-free-lunch-box-ideas/
- https://www.bda.uk.com/foodfacts/home
- www.nidirect.gov.uk/information-and-services/healthy-eating-differentages/healthy-lunchbox-ideas-children





Don't let Devon go to waste zone.recycledevon.org